

WEEK 11



Reading Support

LEARNING FROM HOME

What Do Good READERS DO?	BACKGROUND KNOWLEDGE	Think: What do I already know about this topic? Good readers use what they already know and their experiences to help them make sense of the text.	VISUALIZE	Create mental images of the characters, settings and events in the text. Think: What picture am I seeing in my head while reading.	INFERENCES	Use clues in the text and from your own knowledge to fill in the gaps to help you draw conclusions about the story or text.
	ONESTIONS VSK	Stop and ask yourself questions to see if the text makes sense. Re- read the text if you need more information to support your understanding.	CONNECTIONS	Think about what you already know about the text. Find ways to connect the text to yourself, other texts/movies or the world around you.	PREDICTIONS	Determine what you think will happen in the text. Use the title, text and illustrations to help you.
	IDENTIFY THE MAIN IDEA	What is the text mostly about? Think: What does the author want me to understand?	COMPARE AND CONTRAST	In your reading compare how two things are alike. To contrast compare how the two things are different. Also think about how the two things are the same.	SUMMARIZE	Our brain can sum up what's happened in the story or what information is in the text. Use your own words to describe what you have read.
	SEQUENCE ABC	This is the order in which events occur in the text. Think: What happened first, second then last.	FACTS AND DETAILS	Separating important details from interesting details. Think: What details support the main idea.	REREAD FOR CLARITY	You may need to re-read the text to help you understand fully what the text is about. Think: What is the author saying? Am I understanding what I am reading?
	CAUSE AND EFFECT	Think: What happened? Why did it happen? Cause is the reason why something happens. Effect is what happened.	PACT AND OPINION	Remember that a FACT can be proven. An OPINION is something that someone thinks or feels but can't be proven.	PACING	Think: Am I reading at the right pace to help my understanding of the text? Think about your accuracy, expression, notice punctuation and the pace of your reading.









Activate Prior

Knowledge

Good Readers apply what they already

know to their reading.

"This strategy helps readers: " bring meaning and connections



Learning Intention: To use prior knowledge to make a prediction and ask questions about plants.

Before you read look at the front cover then:

Look at the anchor chart about how to activate your **Prior Knowledge**.



Create your own **See, Think, Wonder, Connect** thinking tool to organise your thoughts.



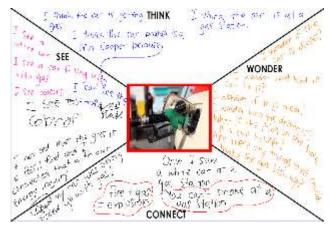
Think about the Author's Purpose for this book. Is it a book that interests you? Why?
 Explain your thinking to an adult.

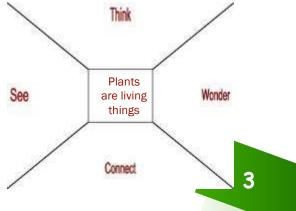


Write down **three questions** you might have about plants.




THEN – Have a quick look at the book, 'Plants are living things'. Write down any ideas, questions or connections on sticky notes as you flip through.





DAY 2



Learning Intention: To recognise and use headings in a text to find information.


Read through the book with an adult:

- With a non-fiction book you don't have to start reading from the start. The pages are set up with **headings** and often **subheadings**. They are usually **bigger** and **bolder** than the rest of the text. You can scan the headings to quickly find what interests you. **Find** 2 headings that interest you and read the information in the text.
- As you read through make a list of **Facts and Details** that were new to you.
- As you read the book again, look at each page and identify the Text Features
 shown. Share your thinking out loud with an adult. Discuss the purpose of using
 headings, photographs, diagrams and captions.



Heading with information below
















Learning Intention: To search for information in the text and summarise it.

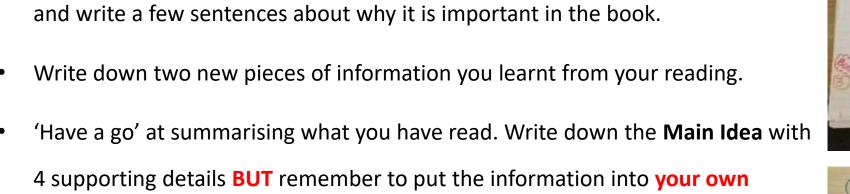



Read through the book with an adult:

- Choose a photograph, diagram or image that interests you. Draw your choice
- SUMMARIZE

RECOGNIZE CAUSE AND

- 4 supporting details **BUT** remember to put the information into **your own** words.
- Can you find an example in the text to explain **Cause and Effect**? For example it might be that plants need water but if it doesn't rain they will die.









DAY 4



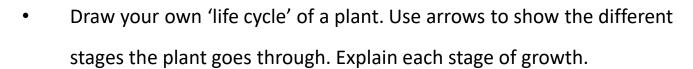
Some more activities if you choose...

Learning Intention: To show your understanding of the text.

RECOGNIZE SEQUENCE

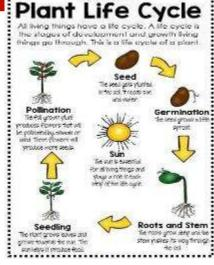


Draw a picture of a plant and remember to label all the parts.



- 'Have a go' at growing some bean seeds in a plastic cup. Ask your parents to help you find out how to do this experiment on YouTube. Record your observations. Become an author and create your own book using the information you discovered from your experiment.
- Write about any gardening experiences you have had at home.
- Complete the Quiz on page 24. How did you go?
 Discuss your answers with an adult.









Outstanding Reading!

Keep up the great reading!